Read the Valentine's Day poem and match the words in bold to the pictures.

В

Α




On 14th February, you can share

1) gifts with friends to show you care!

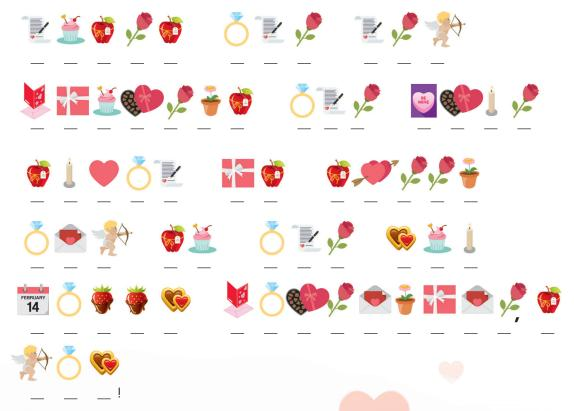
We give them valentine cards and **2) hearts** and flowers of pink and red.

Valentine's Day is lots of fun with **3) sweets** and treats for everyone!

Write the letters below the pictures to solve the puzzle and read a special Valentine's Day message for you!



С



Read the text. Use the words in bold to do the crossword and solve the puzzle.

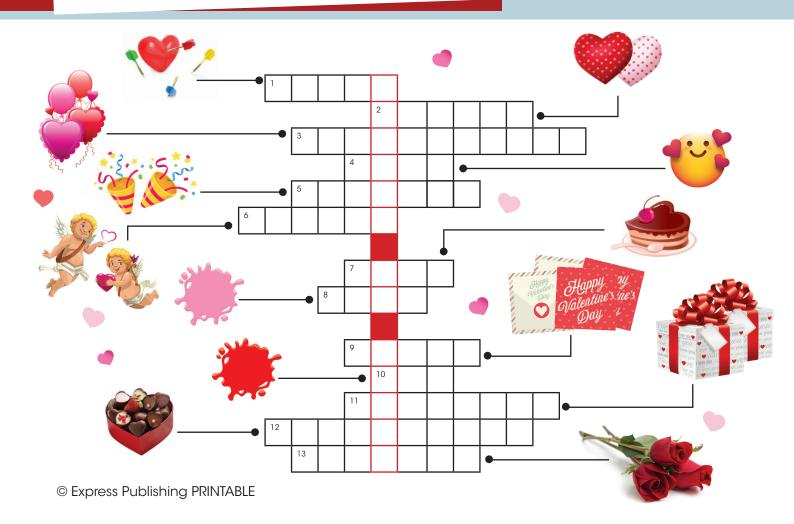
Valentine's Day

Valentine's Day is on 14th February. It's a day for love! People wear red and pink. There are Valentine's Day decorations like hearts and cupids, and lots of people go to parties to spend Valentine's Day together. They give cards to their friends and play games.

Some people also give **presents** to the person they love on Valentine's Day, like **flowers**, **chocolates** or a **cake**. It's a happy day!








Read the text and complete the gaps with the words in the box.
• wedding • daughter • gifts • priest • fighters
• prison • death • married • ruler • orders
Saint Valentine was a Christian 1) who lived in Rome about 1,700
years ago. The 2) of Rome at that time was Emperor Claudius II, who
decided that keeping men single would make them more likely to join his army and to be better 3) He made a law that said no young men would be allowed to get 4) In fact,
he said that any priest caught performing a 5) would be put to death!
According to the legend, Saint Valentine disagreed with the emperor's 6) , so he started performing
secret weddings. He knew there was a chance of being caught, but he did it anyway. However, Claudius found out what
he was doing and had him thrown into 7) Many of the young couples he married came to the
prison to thank him for what he had done. They gave him flowers and notes, and they promised that they would always
remember him.
In prison, Saint Valentine fell in love with the 8) of one of the guards. She visited him as often as she
could, and they wrote each other notes on the days that she couldn't visit. Emperor Claudius ordered Saint Valentine
be put to 9) on 14th February, and on that day, he left one last note for the guard's daughter. At the bottom, he signed it, "from your Valentine." Today we celebrate Valentine's Day by giving our 'Valentine' – the person

How to make a valentine card

It's quite easy to make a valentine card. All you need is a white sheet of paper, a red sheet of paper, a pencil, a pair of scissors and some glue. First, fold the red sheet of paper in half. Next, use your pencil to draw a line on the red sheet of paper that looks like half a heart. Make sure the folded part of the paper is on the inside of the line! Then, use your scissors to cut carefully along the line. Unfold the cutout and you will have two red heart shapes – the cutout and the cutaway! Finally, glue one of the red heart shapes to the white sheet of paper. You can decorate your card with glitter, stickers or paint to make it special! Write a message on the inside of your card and sign it 'from your valentine", and it's finished. You are ready to give it to your valentine on Valentine's Day!

true love.



- Which of the steps can you see in the pictures 1-4?
- 3 Now make your own valentine card.

Read the text and complete the gaps with: myth, music, name, three, gifts, friendship, world, boyfriend, residents and countries. Which traditions are followed in your country?

Valentine's Day around the WORLD

around t	he WORLD 0
In parts of England, there is a 1) around Valentine's Day similar to the story of Father Christmas at Christmas. People spend the evening of 13th February, Valentine's Eve, waiting for Jack Valentine. Jack knocks on the door and leaves sweets and gifts at each house. This custom started in Norfolk, England almost two hundred years ago, and 2) of the area continue the fun tradition to this day! Brazil Brazilians have a day to celebrate love, but it isn't 14th February like in many other countries. Instead, they exchange 3), sweets and flowers with their loved ones on 12th June, which they call Dia dos Namorados, or 'Day of Sweethearts'. It's not just a day for romantic love either. People spend time with family and friends, and give them gifts too, to celebrate everyone that they love. It's a fun day for everyone with parties and live 4) all over the country! Finland In Finland, people don't celebrate romance on Valentine's Day like in other 5) all over the country! Finland In Finland all over the country! Finland In Finland all over the country! Finland all over the country! Finland all over the country! Finland all over the their friends know how much they mean to them. It's a great way to show each other how important 6) is, and everyone can feel special!	South Koreans don't just have one day to celebrate relationships; they have 7)! It starts with Valentine's Day, or 'Red Day', on 14th February. Red Day is when women give the special person in their life sweets, flowers or chocolates. Then, on White Day, which is celebrated on 14th March, it's the men's turn to give the person they love special gifts. For those who don't have a girlfriend or a 8), there's Black Day on 14th April. Singles get together with friends to eat jajangmyeon — pasta with a black sauce made from bean paste. South Africa South Africa South Africans celebrate Valentine's Day in many of the same ways as others do around the 9) — giving their loved ones flowers, sweets and valentine cards to show their love. However, there is a unique tradition that comes from an ancient Roman custom called Lupercalia. Women write the 10) of the person they care for on a piece of paper and pin it to
England People celebrate 'Friends' Day' to include everyone Match the broken hearts to connect the tradition with the traditi	South Korea South Africa South Africa South Africa People wait for Jack Valentine

to live music,

eating, and

exchanging

gifts.

one for men and

one for single

people to get

together!

their doorstep on

Valentine's Eve.

3 ICT Collect information about another country's Valentine's Day celebration. Present it to the class.

in the fun of

exchanging

gifts and

cards.

shirt-sleeves.

Valentine's Day A1

1	
A2	
B3	
C1	
2	
ROSES ARE RED	
VIOLETS ARE BLUE	
SUGAR IS SWEET	
AND SO ARE YOU	
HAPPY VALENTINES	
DAY	
	Valentine's Day A2
1	
1 GAMES	
2 HEARTS	
3 DECORATIONS	
4 LOVE	
5 PARTIES	
6 CUPIDS	
7 CAKE	
8 PINK	
9 CARDS	
10 RED	
11 PRESENTS	
12 CHOCOLATES	
13 FLOWERS	

4 music

Valentine's Day B1 1 1 priest 2 ruler 3 fighters 4 married 5 wedding 6 orders 7 prison 8 daughter 9 death 10 gifts 2 1- First, fold the red sheet of paper in half. 2- Then, use your scissors to cut carefully along the line. 3- Finally, glue one of the red heart shapes to the white sheet of paper. 4- You can decorate your card with glitter, stickers or paint to make it special. 3 Ss' own answers Valentine's Day B2 1 1 myth 2 residents 3 gifts

6 friendship
7 three
8 boyfriend
9 world
10 name
2
1E
2C
3B
4D
5A
3

Ss' own answers

5 countries